C20 Chain actuator Thrust force 300 N Max stroke 360 mm



PRODUCT DESCRIPTION

Electric C20 actuator with double link articulated chain, enclosed in a suitable casing, with different mounting accessories for top and bottom hung windows. Operation at 230V 50Hz or, as an alternative, at 24V DC. Maximum applicable load 300N. Fast hooking and unhooking system of the chain to the window. Adjustment of the force and of the stroke at 240 or 360mm by external knobs. Electronic end of stroke in closing by current absorption control. CE marked device.






Double link chain with very high resistance on eavy loads.



Long stroke, together with a slim and attractive housing, to allow applications that require minimum size (International patent on the chain path).



Stroke-end by amperometric absorption in closing to avoid chain adjustments in closing and any possible installation mistake.

TECHNICAL SPECIFICATIONS

Power supply voltage
Max applicable load in thrust
Max applicable load in traction
Stroke
Absorbed current
Idle translation speed
Duration of the idle stroke
Double insulated
Service type
Operating temperature
Protection Class
Stroke end regulation in closing
Parallel connection option
Stroke end
Dimensions
Weight

000	0001/
1.20	2.5UV
020	2001

S2 of 4 min - 5°C + 50°C IP 30 not necessary YES

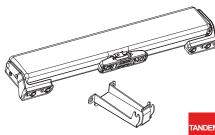
362x48x34 mm 0,970 kg

230V ~ 50Hz
300 N
200N
240 e 360 mm
0,12 A
8 mm/s
46 s
YES

C20 24V

230 V	620 240
/ ~ 50Hz	min 21V ~ max 28V d.c.
N	300 N
١	200 N
e 360 mm	240 e 360 mm
A	0,43 A
n/s	7,5 mm/s
	48s
	YES
f 4 min	S2 of 4 min
C + 50°C	- 5°C + 50°C
)	IP 30
necessary	not necessary
	YES
Electronic in opening, by amperometric absorption	n in closing
(48x34 mm	362x48x34 mm
0 kg	0,940 kg





	C20 standard 1 pus	sh point
	3A3#	C20 chain actuator 230V - black
	3A3#	C20 chain actuator 230V - grey
5.00	3A3#	C20 chain actuator 230V - white
	3A3#	C20 chain actuator 24V - black
	3A3#	C20 chain actuator 24V - grey
	3A3#	C20 chain actuator 24V - white
	C20 Tandem stand	ard 2 push points on the same window frame
ANDEM	3A7#	Kit C20 chain actuator - tandem version - 230V black
	3A7#	Kit C20 chain actuator - tandem version - 230V grey
	3A7#	Kit C20 chain actuator - tandem version - 230V white

Kit C20 chain actuator - tandem version - 24V black

Kit C20 chain actuator - tandem version - 24V grey

Kit C20 chain actuator - tandem version - 24V white

Min. inter axis between the 2 actuators: 1000mm

3A7#

3A7#

3A7#

the standard pattern for 1 push point	
C20 chain actuator 230V 1,5mt lead	
Frontal swivel brackets set for top/bottom hung windows	
Upper bracket for bottom hung windows	
ARS Rapid hooking device to the frame	
Spare parts	
	C20 chain actuator 230V 1,5mt lead Frontal swivel brackets set for top/bottom hung windows Upper bracket for bottom hung windows ARS Rapid hooking device to the frame

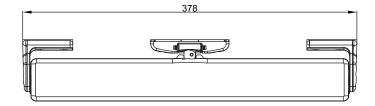
Description of the standard pattern for 2 push points 3A7#

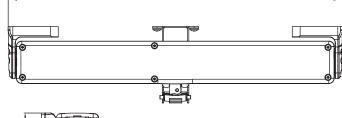
C20 chain actuator 24V (2 pcs) 6mt lead AL2/SW 230V to 24V transformer unit Frontal swivel brackets set for top/bottom hung windows (2 pcs) Upper bracket for bottom hung windows (2 pcs) ARS Rapid hooking device to the frame (2 pcs) Spare parts (2 pcs)

3A3200	Frontal swivel brackets set for top/bottom hung windows - black
3A3202	Frontal swivel brackets set for top/bottom hung windows - grey
3A3201	Frontal swivel brackets set for top/bottom hung windows - white
3A3210	Swivel brackets set for vertical mounting - black
3A3212	Swivel brackets set for vertical mounting - grey
3A3211	Swivel brackets set for vertical mounting - white
3A3501	Brackets set for installation on the moving part of the window - black
3A3503	Brackets set for installation on the moving part of the window - grey
3A3502	Brackets set for installation on the moving part of the window - white
1A3640	Upper bracket for bottom hung windows - black
1A3642	Upper bracket for bottom hung windows - grey
1A3641	Upper bracket for bottom hung windows - white
1UA001	ARS Rapid hooking device to the frame - black
1UA003	ARS Rapid hooking device to the frame - grey
1UA002	ARS Rapid hooking device to the frame - white

3A3000

Standard spare parts





378

